

Gas supply status report

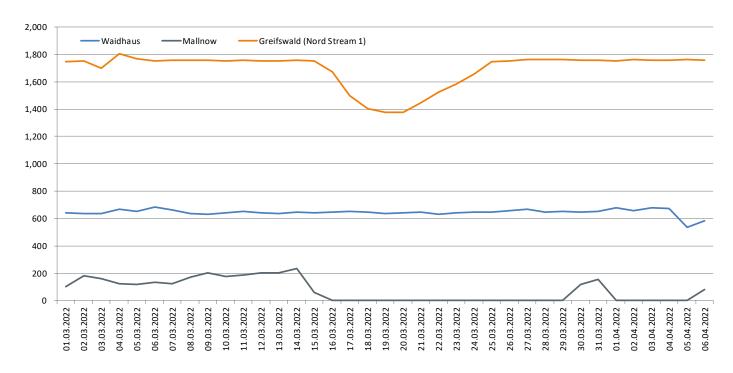
As at: 7 April 2022

- The gas supply in Germany is stable.
- Gas network operators have not reported any incidents.
- No disruption to gas deliveries to Germany has been recorded.
- Current storage facilities are filled to levels comparable with those in 2021 and 2017 and now significantly higher than in winter 2018.

1. Delivery situation from Russia

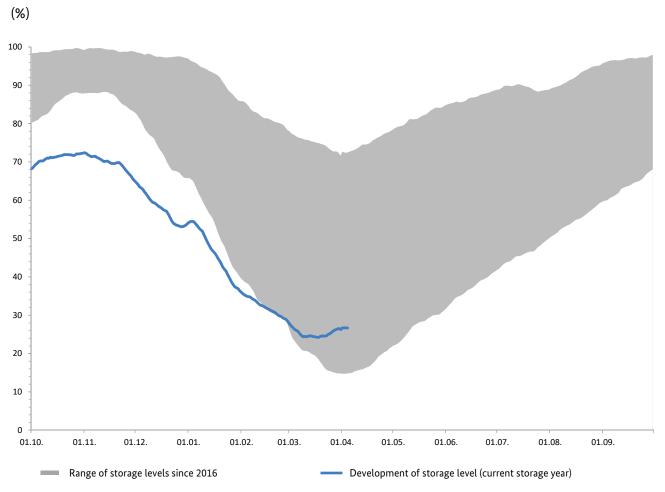
Gas flows from Russia

(GWh/day)



2. Storage levels

- Amounts of injection and withdrawal from storage are equal
- 5 April 2022: 63.77 TWh (26.5%)
 [18 March 2022: 58.88 TWh (24.2%), 1 March 2022: 67.57 TWh (27.8%), 1 February 2022: 87.37 TWh (35.9%)]
- Since 18 March 2022, more gas has been injected into storage than withdrawn from it overall
- Current storage levels are comparable with those in 2021 and 2017 and now significantly higher than in winter 2018



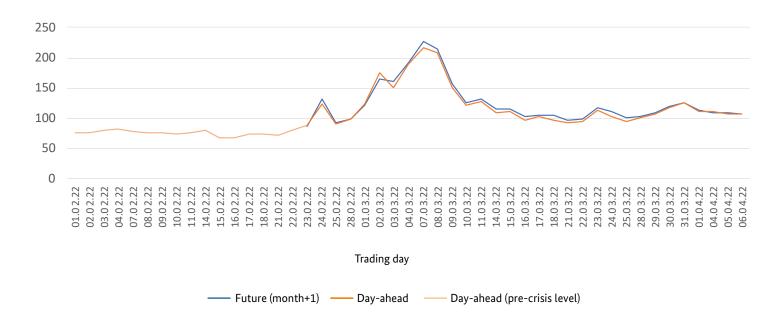
Development of storage levels in Germany¹

¹ Graph only shows levels of storage facilities located in Germany.

3. Wholesale gas prices

Product	Current prices/values	Change from av prices/values of prev day	Av price 2022 up to 23.02.22	Change from av pre-crisis price	As at	Source
Gas [€/MWh]						
Day-ahead DE (THE)	106.16	-2,2%	81.18	30,8%	06.04.2022 18:45	EEX
Day-ahead NL (TTF)	105.94	-1,8%	81.36	30,2%	06.04.2022 18:45	EEX
Future May/22 NL (TTF)	107.00	0,2%	75.70	41,3%	07.04.2022 08:36	ICE

Gas price TTF, NL (daily settlement prices) (\in/MWh)



Please note that the status report refers solely to the supply of gas. No conclusions can be drawn from it as to the availability of other energy sources such as crude oil and fuels.

Contact

If you have any questions or comments on the status report, please contact: pressestelle@bnetza.de